



# M3 INSPIRATION MODERN. MAGNETIC. MODULAR.

BURBERRY

In-Ground Channel Light



IP67

## IN-GROUND MODULAR CHANNEL LIGHT

This linear and waterproof LED light can be mounted in a floor or wall. Due to its small size (1.4-1.6" wide and 2.6" tall) it can adapt to a variety of spaces. Quick and easy to install, this series has optional accessories that create a variety of shapes to allow the versatility and creative freedom designers need.

Its lightweight and durable body is made from high-strength casted aluminum. The lamp is sealed by reinforced glass, a rubber ring, and silicone to prevent water damage. Hardened glass is used to resist extreme temperature, impact, friction, and pressure. Light transmittance is as high as 92% and the product can withstand over 2,000 lbs of weight.


www.SARINEnergy.com



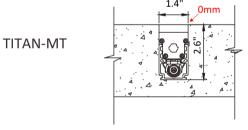
1' Titan Module 7.5W, 375lm, 11.8" Length



2' Titan Module 15W, 750lm, 22.8" Length



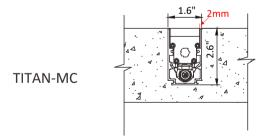
### Two kinds of embedded part installation renderings









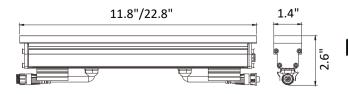








**Quick waterproof connector** 





#### LED

#### • LED chip: PHILIPS

• Driver brand: 

Driver brand:

or brand.

- CRI >80
- Life 50,000h
- Color temperature:
   Cool white 6500K
   Neutral white 4000K
   Warm white 3000K
   Red, Blue, or Green

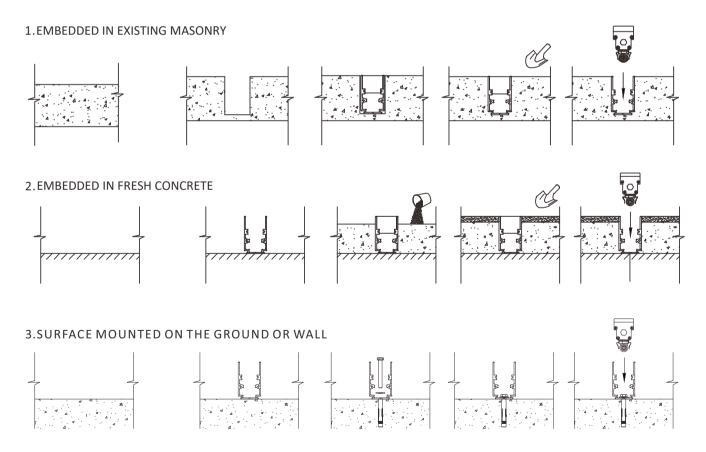
#### **Product List**

Item No.	Power	Size	Image
SES-TITAN-7.5	7.5W	1.4" x 2.3" x 11.8"	1
SES-TITAN-15	15W	1.4" x 2.3" x 22.8"	1
SES-TITAN-MT	Light Base (Trimless)	1.4" x 1.7" x 11.8" / 22.8" / 44.6" / 94.5" / 118.1"	
SES-TITAN-MC	Light Base (Trim)	1.6" x 2.6" x 11.8" / 22.8" / 44.6" / 94.5" / 118.1"	
Drivers	100W / 150W / 200W		
SES-TITAN-MT-End-Cap			
SES-TITAN-MC-End-Cap			
SES-TITAN-Cable		39.4" / 78.7"	
SES-TITAN-Bolt-S			ļ
SES-TITAN-90°-Connector			9.
SES-TITAN-180°-Connector			,
SES-TITAN-Driver-Box			





#### Installation

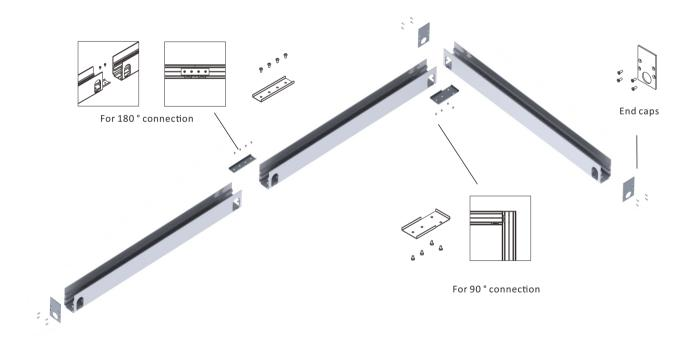




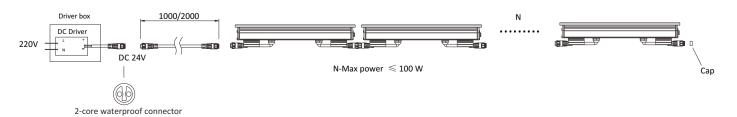
Do the construction without groundwater infiltration, the light cannot function if it gets wet.




Embedded parts installation Optional accessories package




#### **Monochrome Wiring Diagram**




# Can be used as a STEP LIGHT & WALL LIGHT

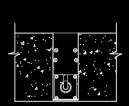


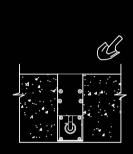


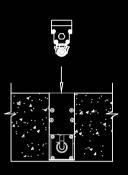
















- **©** 855-997-2746
- 888-671-4872
- □ LED@SARINEnergy.com
- SARINEnergy.com